# Transit

UPFIT GUIDE







# Who We Are

Advantage Outfitters is a commercial vehicle upfitter, specializing in storage equipment and accessories for cargo vans. With 15+ years of experience, we have earned the trust of contractors, trade fleets, utilities, municipalities, vehicle dealers, and leasing companies. We are defined by our strong team spirit and our passion for making our customers happy. Our entire team is committed to making your work vehicles work better!

### Our Team



### Our Service





### 866.925.4844

fax: 800.925.2095

sales@advantageoutfitters.com

www.advantageoutfitters.com

New York • New Jersey • Connecticut • Pennsylvania

### Our Facilities







# What's the Advantage?

# We make it easy:

- · Simplified layout and design process
- Technical support and configuration assistance

### We make it fast:

- Everything in this catalog is in stock
- Installs within 48 hours or less

### We make it last:

- Certified and trained Installers
- Lifetime Installation Warranty

# Read what our customers say about us!

"they are a well coordinated team, from sales to technical support to installation"

—David M.

"very well run and efficient operation, AAA+++ customer service"

—Fric S.

"great deal and very smooth transaction, everyone was very helpful with my order from start to finish"

-Nick C.

"I couldn't have been more impressed with their attention to detail"

-Daniel S.

"superb customer service" –Glenn M.





# Interior Finishing



# Wall & Door Liners

- Protect your vehicle investment
- Rigid gray plastic with smooth finish
- Highly durable & impact resistant

Note: Full interior liner kits and insulation kits are available. Call for details.





| Model      | Wall Liners Part# | Door Panels Part# |
|------------|-------------------|-------------------|
| 130" WB LR | 601F11WL          | 601FX1DP          |
| 130" WB MR | 601F12WL          | 601FX2DP          |
| 148" WB LR | 601F21WL          | 601FX1DP          |

| Model          | Wall Liners Part# | Door Panels Part# |
|----------------|-------------------|-------------------|
| 148" WB MR     | 601F22WL          | 601FX2DP          |
| 148" WB HR     | 601F23WL          | 601FX3DP          |
| 148" WB Ext HR | 601F33WL          | 601FX3DP          |

# Logistics Kits

#### Aluminum Lashing Rail

- Durable & versatile
- Single level kits come with 5 movable tie-down rings
- Double level kits come with 10 movable tie-down rings
- Ratchet straps also available





| Model          | Single Level Part# | Double Level Part# |
|----------------|--------------------|--------------------|
| 130" WB LR     | 842F1XLK           | _                  |
| 130" WB MR     | 842F1XLK           | 842F12LK2          |
| 148" WB LR     | 842F2XLK           | _                  |
| 148" WB MR/HR  | 842F2XLK           | 842F22LK2          |
| 148" WB Ext HR | 842F33LK           | 842F33LK2          |



### Floor Protection

### **Rubber Floor Mat:**

- 1/4" virgin rubber resists oils and chemicals
- Saves knees and increases traction
- One piece seamless

### StabiliGrip Floor:

- 3/8" rubberized plastic with fiberglass reinforcement
- Provides firm base for tools and equipment
- Durable, non-skid surface

### Door Sills (optional):

- Custom fit, heavy-duty diamond plate aluminum
- Replaces factory plastic sills

### Wheel Well Covers

\*Wheel Well Covers do not fit dual rear wheel vans



Rubber Floor



Wheel Well Covers



StabiliGrip Floor



Side Door Sill (optional)



Rear Door Sill (optional)


| Model                       | Rubber Floor Mat Part# | StabiliGrip Floor Part# |
|-----------------------------|------------------------|-------------------------|
| 130" WB                     | 654F1XRM               | 654F1XSG                |
| 148" WB                     | 654F2XRM               | 654F2XSG                |
| 148" WB Ext                 | 654F3XRM               | 654F3XSG                |
| 148" WB Ext Dual Rear Wheel | 654F3XRMD              | 654F3XSGD               |

| Description                       | Part#      |
|-----------------------------------|------------|
| Rear & Side<br>Sliding Door Sills | 654FXRSS-D |
| Wheel Well Covers                 | 854FXWWC   |
|                                   |            |

# Interior Lighting

- High intensity 2' LED light
- 800 lumens
- Ultra low power draw
- Typically wired to OEM door switch

| Description         | Part#    |
|---------------------|----------|
| Single 2' LED light | 452XXLD2 |



# Safety Partitions



### Pass-Thru Partition

- Galvanized steel
- 3-1/2" setback for seatback travel
- Economical protection



| Roof        | Part#     |
|-------------|-----------|
| Low Roof    | 276FX1PTP |
| Medium Roof | 276FX2PTP |
| High Roof   | 276FX3PTP |

### Straight Partition

- Galvanized steel
- 3-1/2" setback for seatback travel
- Mesh upper for visibility into rear



| Roof        | Part#    |
|-------------|----------|
| Low Roof    | 276FX1SP |
| Medium Roof | 276FX2SP |
| High Roof   | 276FX3SP |

### Partitions With Door

#### **Swing Door Partition**

- Galvanized steel
- Hinged door with latch
- 3-1/2" setback for seatback travel
- Mesh upper for visibility into rear
- Versatile & economical

#### **Sliding Door Partition**

Lightweight & durable aluminum

Part#

276FX1HDP

276FX2HDP

276FX3HDP

- Lockable sliding door
- Window for visibility into rear
- Rattle free design

Swing Door Partition

Roof

Low Roof

High Roof

Medium Roof



Swing Door Partition



| - 11 |   |    |   |
|------|---|----|---|
| -    | m | ш  | ١ |
|      | U |    | İ |
|      | П |    | ı |
|      | 4 | Ų. | ı |

Sliding Door Partition

| Part#     |
|-----------|
| Partition |
| 176FX2SDP |
| 176FX3SDP |
|           |

### Contoured Partitions

- Available in aluminum or composite
- Contoured design with 7" setback gives maximum seatback travel & floor space
- Composite partition includes high-visibility grab handle



Solid Partition



Partition with Window

| Model          | Aluminum<br>Part# | Composite Part# | Mo  |
|----------------|-------------------|-----------------|-----|
| Contoured      | d Solid Partit    | ion             | Co  |
| Low Roof       | 176FX1CP          | _               | Lo  |
| Medium<br>Roof | 176FX2CP          | 176FX2P-C       | Me  |
| High Roof      | 176FX3CP          | 176FX3P-C       | Hig |
|                |                   |                 |     |

| Model          | Aluminum<br>Part# | Composite Part# |
|----------------|-------------------|-----------------|
| Contoured      | Partition wi      | th Window       |
| Low Roof       | 176FX1WP          | 176FX1P-CW      |
| Medium<br>Roof | 176FX2WP          | 176FX2P-CW      |
| High Roof      | 176FX3WP          | 176FX3P-CW      |
| High Roof      | 176FX3WP          | 176FX3P-CW      |



# **Door Security**

### Hasp Locks

- High security shielded hasps
- Solid steel "puck" style locks included

#### Slick Locks

- High security hasps use factory mounting points
- Solid steel "puck" style locks included
- Custom fit for drill-free installation





Hasp Lock

Slick Lock

| Description            | Hasp Lock Part# |
|------------------------|-----------------|
| Cargo Doors (set of 2) | 758XXHL         |

| Description                               | Slick Lock Part# |
|---|------------------|
| Cargo Doors (set of 2, sliding side door) | 788FXSL-S        |
| Cargo Doors (set of 2, hinged side door)  | 788FXSL-H        |

# Reverse/Driving Safety

### **Reverse Sensors**

- 4 bumper mount sensors
- Digital LED display with audio alarm

| Description     | Part#    |
|-----------------|----------|
| Reverse Sensors | 580XXRVS |

### Back-up Alarm


- 97 dba
- Commercial grade



| Description   | Part#   |
|---------------|---------|
| Back-up Alarm | 594XXBU |

### Window Grills

Black painted wire mesh construction



| Roof                 | Sliding Door<br>Part# | Rear Doors<br>Part# |
|----------------------|-----------------------|---------------------|
| Low Roof*            | 876FX1SG              | 876FX1RG            |
| Medium/<br>High Roof | 876FX2SG              | 876FX2RG            |

\*Not compatible with LR barn side doors.





# Strong... Lightweight... Quiet... Customizable...

Up to 40% weight savings versus comparable steel packages

# Here's what our customers say about their upfitted vans

"my technicians are able to keep the truck organized, which increases our overall efficiency"

- Michael S.

"you really helped us get the maximum benefit out of our vehicles"

- Michael R.

"ready-made solutions that are lighter, stronger, and more durable than anything we could have come up with"

- Greg W.



Load tested to 1200 lbs



# Shelving Packages



# Base Package — Low Roof



#### Partition (choice of Straight or Swing Door)

#### Driver's side includes:

• (1) 45"H x 84"L 3-shelf shelving unit

#### Passenger's side includes:

• (1) 45"H x 48"L 3-shelf shelving unit

Note: 96" DS shelving unit is also available \*Flooring not included in shelving packages



| Model                    | Package with<br>Straight Partition# | Package with<br>Swing Door Partition# |
|--------------------------|-------------------------------------|---------------------------------------|
| Low Roof, all wheelbases | 276FX1BP                            | 276FX1BPD                             |

# Base Package — Medium/High Roof

#### Partition (choice of Straight or Swing Door)

#### Driver's side includes:

• (1) 62"H x 84"L 4-shelf shelving unit

#### Passenger's side includes:

• (1) 62"H x 48"L 4-shelf shelving unit

Note: 96" DS shelving unit is also available \*Flooring not included in shelving packages



| Model                       | Package with<br>Straight Partition# | Package with<br>Swing Door Partition# |
|-----------------------------|-------------------------------------|---------------------------------------|
| Medium Roof, all wheelbases | 276FX2BP                            | 276FX2BPD                             |
| High Roof, all wheelbases   | 276FX3BP                            | 276FX3BPD                             |



# General Service Package — Low Roof



#### Partition (choice of Straight or Swing Door)

#### Driver's side includes:

- (1) 45"H x 84"L 3-shelf shelving unit
- (10) adjustable 3" rattle-free dividers
- (2) 18.5"W x 10.5"H 2-drawer cabinets
- (1) fixed hook

#### Passenger's side includes:

- (1) 45"H x 48"L 3-shelf shelving unit
- (4) 14"D x 12"W plastic bins
- (1) swivel hook

Note: 96" DS shelving unit is also available \*Flooring not included in shelving packages



| Model                    | O .       | Package with<br>Swing Door Partition# |
|--------------------------|-----------|---------------------------------------|
| Low Roof, all wheelbases | 276FX1GSP | 276FX1GSPD                            |

# General Service Package — Medium/High Roof

#### Partition (choice of Straight or Swing Door)


#### Driver's side includes:

- (1) 62"H x 84"L 4-shelf shelving unit
- (10) adjustable 3" rattle-free dividers
- (2) 18.5"W x 10.5"H 2-drawer cabinets
- (1) fixed hook

#### Passenger's side includes:

- (1) 62"H x 48"L 4-shelf shelving unit
- (4) 14"D x 12"W plastic bins
- (1) swivel hook

Note: 96" DS shelving unit is also available \*Flooring not included in shelving packages



| Model                       | Package with<br>Straight Partition# | Package with<br>Swing Door Partition# |
|-----------------------------|-------------------------------------|---------------------------------------|
| Medium Roof, all wheelbases | 276FX2GSP                           | 276FX2GSPD                            |
| High Roof, all wheelbases   | 276FX3GSP                           | 276FX3GSPD                            |

# Shelving Packages



# HVAC Package — Low Roof



#### Partition (choice of Straight or Swing Door)

#### Driver's side includes:

- (1) 45"H x 84"L 3-shelf shelving unit
- (7) 14"D x 12"W plastic bins
- (2) 18.5"W x 10.5"H 2-drawer cabinets
- (1) large gas bottle holder
- (1) fixed hook

#### Passenger's side includes:

- (1) 45"H x 48"L 3-shelf shelving unit
- (10) adjustable 3" rattle-free dividers
- (1) 43"H x 10.5"W 4-tier refrigerant rack for bottles
- (1) swivel hook

Note: 96" DS shelving unit is also available \*Flooring not included in shelving packages



| Model                    | 3        | Package with<br>Swing Door Partition# |
|--------------------------|----------|---------------------------------------|
| Low Roof, all wheelbases | 276FX1HP | 276FX1HPD                             |

# HVAC Package — Medium/High Roof

#### Partition (choice of Straight or Swing Door)

#### Driver's side includes:

- (1) 62"H x 84"L 4-shelf shelving unit
- (7) 14"D x 12"W plastic bins
- (2) 18.5"W x 10.5"H 2-drawer cabinets
- (1) large gas bottle holder
- (1) fixed hook

#### Passenger's side includes:

- (1) 62"H x 48"L 4-shelf shelving unit
- (10) adjustable 3" rattle-free dividers
- (1) 43"H x 10.5"W 4-tier refrigerant rack for bottles
- (1) swivel hook

Note: 96" DS shelving unit is also available \*Flooring not included in shelving packages



| Model                       | Package with<br>Straight Partition# | Package with<br>Swing Door Partition# |
|-----------------------------|-------------------------------------|---------------------------------------|
| Medium Roof, all wheelbases | 276FX2HP                            | 276FX2HPD                             |
| High Roof, all wheelbases   | 276FX3HP                            | 276FX3HPD                             |



# Plumbing Package — Low Roof



#### Partition (choice of Straight or Swing Door)

#### Driver's side includes:

- (1) 45"H x 84"L 3-shelf shelving unit
- (5) adjustable 3" rattle-free dividers
- (1) 18.5"W x 10.5"H 2-drawer cabinet
- (1) 18.5"W x 10.5"H 3-drawer cabinet
- (1) large gas bottle holder
- (1) fixed hook

#### Passenger's side includes:

- (1) 45"H x 48"L 4-shelf shelving unit
- (12) 14"D x 12"W plastic bins
- (12) cross dividers for plastic bins
- (1) large gas bottle holder
- (1) swivel hook

Note: 96" DS shelving unit is also available \*Flooring not included in shelving packages



| Model                    | Package with<br>Straight Partition# | Package with<br>Swing Door Partition# |
|--------------------------|-------------------------------------|---------------------------------------|
| Low Roof, all wheelbases | 276FX1PP                            | 276FX1PPD                             |

# Plumbing Package — Medium/High Roof

#### Partition (choice of Straight or Swing Door)

#### Driver's side includes:

- (1) 62"H x 84"L 4-shelf shelving unit
- (7) 14"D x 12"W plastic bins
- (2) 18.5"W x 10.5"H 2-drawer cabinets
- (1) large gas bottle holder
- (1) fixed hook

#### Passenger's side includes:

- (1) 62"H x 48"L 4-shelf shelving unit
- (10) adjustable 3" rattle-free dividers
- (1) 43"H x 10.5"W 4-tier refrigerant rack for bottles
- (1) swivel hook

Note: 96" DS shelving unit is also available \*Flooring not included in shelving packages



| Model                       | Package with<br>Straight Partition# | Package with<br>Swing Door Partition# |
|-----------------------------|-------------------------------------|---------------------------------------|
| Medium Roof, all wheelbases | 276FX2PP                            | 276FX2PPD                             |
| High Roof, all wheelbases   | 276FX3PP                            | 276FX3PPD                             |

# Shelving Packages



# Electrical Package — Low Roof



#### Partition (choice of Straight or Swing Door)

#### Driver's side includes:

- (1) 45"H x 84"L 3-shelf shelving unit
- (7) 14"D x 12"W plastic bins
- (1) 11"H x 48"L locking cabinet
- (1) 11"H x 36"L locking cabinet
- (1) 18.5"W x 10.5"H 2-drawer cabinet
- (1) 18.5"W x 10.5"H 3-drawer cabinet
- (1) wire reel holder
- (1) fixed hook

#### Passenger's side includes:

- (1) 45"H x 48"L 3-shelf shelving unit
- (10) adjustable 3" rattle-free dividers
- (1) swivel hook

Note: 96" DS shelving unit is also available \*Flooring not included in shelving packages



|                          | 0        | Package with<br>Swing Door Partition# |
|--------------------------|----------|---------------------------------------|
| Low Roof, all wheelbases | 276FX1EP | 276FX1EPD                             |

# Electrical — Medium/High Roof

#### Partition (choice of Straight or Swing Door)

#### Driver's side includes:

- (1) 62"H x 84"L 4-shelf shelving unit
- (7) 14"D x 12"W plastic bins
- (1) 11"H x 48"L locking cabinet
- (1) 11"H x 36"L locking cabinet
- (1) 18.5"W x 10.5"H 2-drawer cabinet
- (1) 18.5"W x 10.5"H 3-drawer cabinet
- (1) wire reel holder
- (1) fixed hook

#### Passenger's side includes:

- (1) 62"H x 48"L 4-shelf shelving unit
- (10) adjustable 3" rattle-free dividers
- (1) swivel hook

Note: 96" DS shelving unit is also available \*Flooring not included in shelving packages



| Model                       | Package with<br>Straight Partition# | Package with<br>Swing Door Partition# |
|-----------------------------|-------------------------------------|---------------------------------------|
| Medium Roof, all wheelbases | 276FX2EP                            | 276FX2EPD                             |
| High Roof, all wheelbases   | 276FX3EP                            | 276FX3EPD                             |



# Delivery Package — Medium/High Roof



#### Partition (Pass-thru)

#### Driver's side includes:

- (1) 63"H x 48"L 2-shelf unit with folding shelves
- (1) 63"H x 36"L 2-shelf unit with folding shelves

#### Passenger's side includes:

- (1) 63"H x 48"L 2-shelf unit with folding shelves
- \*Flooring not included in shelving packages

- Folding shelves keep aisle clear when not in use
- Gas shock holds shelf in either up or down position - no latches or rattles
- Capacity is 250 lbs per unit
- 20" deep shelves





| Model                       | Pass-Thru Partition |
|-----------------------------|---------------------|
| Medium Roof, all wheelbases | 176FX2DP            |
| High Roof, all wheelbases   | 176FX3DP            |

## **Customized Interiors**

Climate Control & Ventilation • Inverters & Power Systems

Workbenches & Desks • Warning & Scene Lighting







Contact us for further information on all-aluminum shelving and customized interiors.

## Modular Tool & Parts Drawers



Access your most common items without even entering your vehicle.



#### **Jumbo Tool Drawer**

- 320 lb capacity
- Open interior for tool bags & cases
- 16"W x 48"L x 20"H



| Description       | Part#    |
|-------------------|----------|
| Jumbo Tool Drawer | 176XXJTD |

#### Parts Drawer

- 150 lb capacity
- Dividers for parts and hand tools
- Stack 1, 2 or 3 above your jumbo tool drawer
- 12"W x 48"L x 6"H



| D full       | D- 4#   |
|--------------|---------|
| Description  | Part#   |
| Parts Drawer | 176XXPD |

### Top Tray

- Turn your parts drawer top into additional organization
- Add 3 crates (optional)
- 12"W x 48"L x 4"H



| Description          | Part#    |
|----------------------|----------|
| Top Tray             | 176XXTT  |
| Top Tray With Crates | 176XXTWC |

# Add a Worktop to Your Drawer System

• 18"D x 48"W hardwood butcher block top



| Description           | Part#   |
|-----------------------|---------|
| Drawer System Worktop | 176XXWT |


# Add a Raise For Long Pipe or Lumber





| Description       | Part#   |
|-------------------|---------|
| Raises (set of 2) | 176XX6R |





#### Be Efficient!

Saving just 5 minutes per day will gain you 21 hours per year!

### Single Partskeeper Unit

- Includes one case
- 3 mounting styles:
  - under shelf,
  - inset into shelf,
  - or stacked
- 14"D x 18"W x 5"H



| Description        | Part#   |
|--------------------|---------|
| Single Partskeeper | 176XXPC |

### 4 Pc. Partskeeper

• 14"D x 18"W x 24"H

\*Additional single partskeeper units can be added to customize quantity

### 8 Pc. Partskeeper

• 14"D x 18"W x 43"H



| Description       | Part#    |
|-------------------|----------|
| 4 Pc. Partskeeper | 176XX4PC |

#### Description Part# 8 Pc. Partskeeper 176XX8PC

### 8 Pc. Partskeeper with 2 Shelves

14"D x 18"W x 43"H

MR/HR only



| Description                      | Part#     |
|----------------------------------|-----------|
| 8 Pc. Partskeeper with 2 Shelves | 176XX8PC2 |

# Drawer Cabinets




#### 2-Drawer & 3-Drawer Cabinets:

- Latching drawers with ball bearing slides
- Includes key lock for security
- Cabinets can be individually mounted to shelves or stacked on floor
- 12.5"D x 18.5"W x 10.5"H

#### 9-Drawer Cabinets:

- Rattle-free plastic drawers with dividers
- Includes built-in drawer catch
- 12.5"D x 17"W x 12"H



### 2-Drawer Cabinet




| Description      | Part#    |
|------------------|----------|
| 2-Drawer Cabinet | 876XX2DC |

### 3-Drawer Cabinet



| Description      | Part#    |
|------------------|----------|
| 3-Drawer Cabinet | 876XX3DC |

### 9-Drawer Cabinet



| Description      | Part#    |
|------------------|----------|
| 9-Drawer Cabinet | 876XX9DC |



## Locking Door



### Bins







| Description      | Part#     |
|------------------|-----------|
| 36" Locking Door | 876XX36LD |
| 42" Locking Door | 876XX42LD |
| 48" Locking Door | 876XX48LD |
| 60" Locking Door | 876XX60LD |

| Description                   | Part#    |
|-------------------------------|----------|
| 10" Adjustable Shelf Dividers | 876XX10D |
| 12" Adjustable Shelf Dividers | 876XX12D |
| 14" Adjustable Shelf Dividers | 876XX14D |

| Description               | Part#    |
|---------------------------|----------|
| 12"D Plastic Bin          | 876XX12B |
| 14"D Plastic Bin          | 876XX14B |
| Cross Dividers (set of 2) | 876XXBD  |

### Ladder Hook

### Swivel Hook











| Description | Part#   |
|-------------|---------|
| Swivel Hook | 864XXSW |



| Description | Part#   |
|-------------|---------|
| Fixed Hook  | 864XXFH |

# Cab Accessories



## Cab Organizer Box



| Description                  | Part#   |
|------------------------------|---------|
| Cab Organizer Box with Raise | 876FXCB |

### First-Aid Kit



| Description               | Part#   |
|---------------------------|---------|
| First-Aid Kit With Holder | 864XXFA |

### Hard Hat Holder



| Description     | Part#   |
|-----------------|---------|
| Hard Hat Holder | 876XXHH |

### 3-Slot Paper Holder



| Description               | Part#    |
|---------------------------|----------|
| Steel 3-Slot Paper Holder | 876XX3PH |

### **Seat Covers**

- Custom-fit
- Tough Cordura fabric



| Description            | Part#   |
|------------------------|---------|
| Seat Covers (set of 2) | 876FXSC |

### Grab Handle



| Description | Part#   |
|-------------|---------|
| Grab Handle | 876XXTK |



#### Five Level Bottle Holder:

- For 30lb and 50lb refrigerant tanks
- Fits medium roof and high roof

#### Four Level Bottle Holder:

- For 30lb refrigerant tanks
- Fits low roof, medium roof, and high roof

#### Small Bottle Holder:

For MC tanks

#### Large Bottle Holder:

• For B tanks and nitrogen tanks



### Small **Bottle Holder**



| Description         | Part#    |
|---------------------|----------|
| Small Bottle Holder | 864XXSBH |

### Four Level **Bottle Holder**



Part# Description Four Level Bottle Holder 876XX4BH

Five Level **Bottle Holder** 



| Description              | Part#    |
|--------------------------|----------|
| Five Level Bottle Holder | 876XX5BH |

### Large **Bottle Holder**



| Description         | Part#    |
|---------------------|----------|
| Large Bottle Holder | 864XXLBH |


# Roof Equipment



# Ranger MaxRack Drop Down Ladder Racks



- Aluminum construction
- Removable rotation bar included
- Single side rack holds 1 extension ladder
- Double side rack holds 2 extension ladders
- Add optional third crossbar to hold stepladders





| Model                        | Single-Side Part# | Double-Side Part# |
|------------------------------|-------------------|-------------------|
| 130" WB                      | 376F1XSR          | 376F1XDR          |
| 148" WB/148" WB Ext          | 376F2XSR          | 376F2XDR          |
| Max Rack 2.0 Single Crossbar | 376XXSCB          | 18-U1805          |

# Cargo Racks

- Rust-free aluminum construction
- Includes ladder stops and straps
- Access ladders available



Add an optional rear roller bar



| Model             | Part#    |
|-------------------|----------|
| 2 Bar Rack        | 395FX2B  |
| 3 Bar Rack        | 395FX3B  |
| Rear Roller       | 395FXRR  |
| Rear Roller MR/HR | 395FXRRH |

# Ratchet Tie-Downs

\*Recommended two per side



| Model           | Part#     |
|-----------------|-----------|
| For Roof Decks  | 795XXRTD  |
| For Cargo Racks | 795XXRTH1 |



# Ranger Cargo+ **Roof Decks**

- Heavy duty anodized aluminum construction
- Aerodynamically designed
- Includes rear roller





| Model          | Part#    |
|----------------|----------|
| 130" WB LR     | 376F11RD |
| 130" WB MR     | 376F12RD |
| 148" WB LR     | 376F21RD |
| 148" WB MR/HR  | 376F22RD |
| 148" WB Ext HR | 376F33RD |

## Catwalk Plank

### (optional)

- Rust-free gripstrut aluminum
- Add to cargo rack or roof deck



| Model                  | Part#   |
|------------------------|---------|
| 12"W Gripstrut Catwalk | 319XXCW |

# Roof Equipment



# Access Ladders

- Heavy duty extruded aluminum
- Contoured to fit Transit
- White bolt-on ladder recommended for cargo racks
- Anodized clamp-on ladder recommended for roof decks



Bolt-on (white)



Clamp-on (anodized)

| Roof      | Bolt-on Part# | Clamp-on Part# |
|-----------|---------------|----------------|
| Low Roof  | 795X0ALW      | 774FX1AL       |
| Mid Roof  | 795X1ALW      | 774FX2AL       |
| High Roof | 795X2ALW      | 774FX3AL       |

## Conduit Carrier

- 5" square rigid one piece design
- White powder-coated aluminum with black end caps
- Inside length of 10' 8"
- Lockable
- Add to any ladder rack





| Description     | Part#   |
|-----------------|---------|
| Conduit Carrier | 774XXCT |

# Running Boards

- Black powder-coated aluminum
- Wide tubular design
- 98" passenger's board & 36" driver's board





| Description    | Part#    |
|----------------|----------|
| Running Boards | 760FXSRB |

# Windows

- OEM fit
- Light smoke tint
- Only available for MR/HR vans



| Description           | Part#     |
|-----------------------|-----------|
| Rear LH & RH          | 743FXRW   |
| Driver's Side Forward | 743FXDSFW |
| Sliding Door          | 743FXSDW  |
| Porthole              | 732XXPW   |

# **Bumper Guard**

- Black powder-coated steel
- Protects from costly bumper damage



| Description  | Part#   |
|--------------|---------|
| Bumper Guard | 762FXGG |

COMMERCIAL ACCESSORIES

# Commercial Accessories



# Tow Hitches

- Class III (600 lb tongue weight, 6000 lb trailer weight)
- 4-way flat & 7-way wiring systems



| Description                            | Part#    |
|--|----------|
| Hitch - Class III Hitch for All Models | 706FXTH3 |
| 4-Way Flat Wiring Kit                  | 506FX4TC |
| Duplex 7-way/4-way Wiring Kit*         | 506FX7TC |
| Digital Brake Controller               | 506XXTBC |

<sup>\*</sup> WARNING: Requires a Digital Brake Controller to enable trailer brakes.

# Rear Steps

- Max Step heavy-duty steel step frame with molded plastic cover and reflective strip
- Grip Step black powder-coated aluminum with steel frame



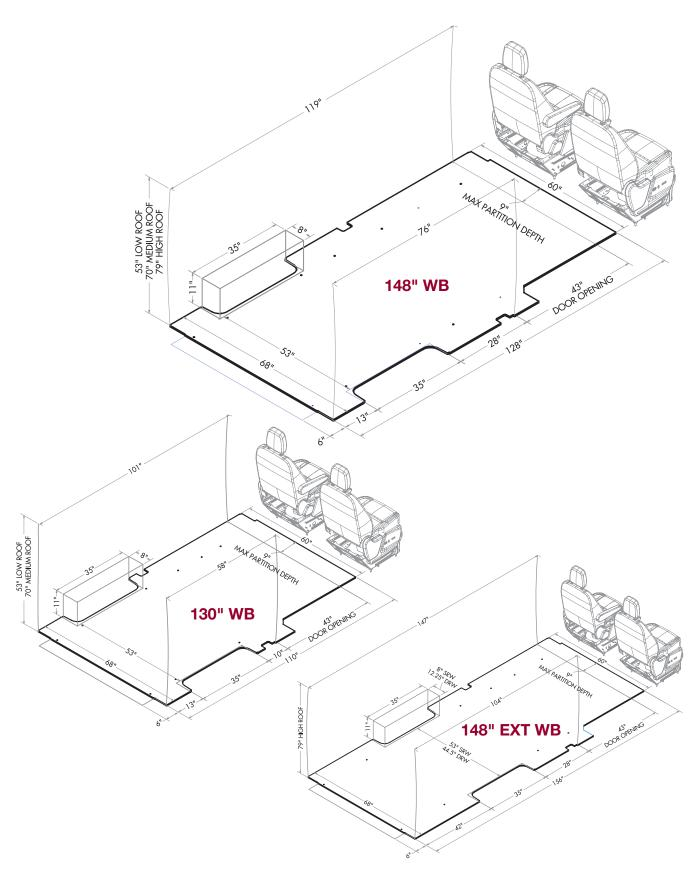
Max Step



Grip Step

| Description | Part#    |
|-------------|----------|
| Max Step    | 776FXBAS |
| Grip Step   | 760FXBAS |







Your Transit Customizing Starts Here.

Let Advantage Outfitters make your van work ready!











Serving the Mid-Atlantic region

New York • New Jersey • Connecticut • Pennsylvania

Contact Your Ford Dealer

866.925.4844

www.advantageoutfitters.com

255 West Street South Hackensack, NJ 07606

107 E. Hawthorne Avenue Valley Stream, NY 11580