ProMaster Upfit Guide



WORK VEHICLES THAT WORK BETTER!



Introduction

What's the Advantage?





We make it Easy

- Simplified layout and design process
- Technical support and configuration assistance

We make it Fast

- Everything in this catalog is in stock
- Installs within 48 hours or less
- We make it Last
- Certified and trained Installers
- Lifetime Installation Warranty

Advantage Outfitters is a commercial vehicle upfitter, specializing in storage equipment and accessories for cargo vans. With 20+ years of experience, we have earned the trust of contractors, trade fleets, utilities, municipalities, vehicle dealers, and leasing companies. We are defined by our strong team spirit and our passion for making work vehicles work better.





866.925.4844 advantageoutfitters.com



A simple 6 step process to an efficient work van

- 01. Start with Interior Finishing
- 02. Add a Safety Partition
- 03. Choose your Shelving Package

Contents

Interior Finishing	04 - 07
Wall Liners	04
Flooring	05
Lashing / Seat Covers / Window Grills	06
Interior Lighting	07
Safety Partitions	08 - 09
Straight Partitions	08
Contoured Partitions	09
Shelving Packages	12 - 17
Base	12
General Service	13
HVAC	14
Electrical	15
Plumbing	16
Delivery	17

sales@advantageoutfitters.com



- 04. Add time-saving Interior Accessories
- 05. Select your Roof Equipment
- 06. Finish with **Exterior Accessories**

Interior Accessories	19-25
Side-Door Drawer Systems	19
Parts Keepers	20-21
Drawer Cabinets	22
Shelving Accessories	23
Cab Accessories	24
Bottle Holders	25
Roof Equipment	26 - 29
Side Dropdown	26
Rear Dropdown	27
Roof Decks and Cargo Racks	28
Ladder Rack Accessories	29
Exterior Accessories	30 - 31
Running Boards / Rear Steps	30
Hitches / Windows / Locks	31
Specialty Equipment	32-35
Climate Control	32
Inverters	33
Liftgates	34
Vehicle Layouts	35

Wall Liners

Flooring

VanLiner Wall and Door Protection

- Protect your vehicle investment
- 3/16" light grey plastic with textured finish
- Highly durable & impact resistant





Model	Wall Liners Part#	Door Panels Part#	Model	Wall Liners Part#	Door Panels Part#
118" WB Low Roof	601D2WL	601D2DP	159" WB High Roof	601D5WL	601D4DP
136" WB Low Roof	601D3WL	601D3DP	159" WB Ext High Roof	601D6WL	601D4DP
136" WB High Roof	601D4WL	601D4DP	159" WB Ext Super High Roof	601D7WL	601D4DP

Duratherm Insulated Kits

- 3/8" Heavy duty rigid grey plastic wall protection with 1/8" foil/foam insulation layer
- Provides sound deadening and an R4 equivalent thermal barrier
- Textured surface is scratch
 and impact resistant





Model	Wall Liners Part#	Door Panels Part#	Ceiling Panels Part#
118" WB Low Roof	654D2WL	654D2DP	654D2CL
136" WB Low Roof	654D3WL	654D3DP	654D3CL
136" WB High Roof	654D4WL	654D4DP	654D4CL
159" WB High Roof	654D5WL	654D4DP	654D5CL
159" WB Ext High Roof	654D6WL	654D4DP	654D6CL
159" WB Ext Super High Roof	654D7WL	654D5DP	654D7CL

Floor Protection

Rubber Mat

- 1/4" virgin rubber resists oils and chemicals
- Saves knees and increases traction
- One piece seamless



Model	Rubber Mat Part#
118" WB	654D2RM
136" WB	654D3RM
159" WB	654D5RM
159" WB Ext	654D6RM

Door Sills

- Custom fit, heavy-duty diamond plate aluminum sill plates
- · Protects entry points and provides traction

Description	Door Sill Part#
Set of 2 for Sliding Door and Rear Doors	654DXRSS

Wheel Well Covers

- Decreases road noise and provides a thermal barrier.
- Does not fit 118" ProMasters

Description	Part#
Wheel Cover	854DXWWC



StabiliGrip Floor

- 1/2" hard plastic with fiberglass reinforcement
- Provides firm base for tools and equipment
- Durable, non-skid surface



Model	StabiliGrip Floor Part#
118" WB	654D2SG
136" WB	654D3SG
159" WB	654D5SG
159" WB Ext	654D6SG



Side Door Sill



Rear Door Sill





Logistics Equipment

Interior Lighting

Aluminum Lashing Rail

- Durable & versatile
- · Single level kits come with 5 movable tie-down rings
- Double level kits come with 10 movable tie-down rings
- Ratchet straps also available






Model	Single Level Part#	Double Level Part#
118" WB LR	842D2LK	_
136" WB LR	842D3LK	-
136" WB HR	842D3LK	842D4LK2
159" WB HR	842D5LK	842D5LK2
159" WB Ext HR	842D6LK	842D6LK2
8' Ratchet Strap	842XX8RB	842XX8RB
6' Cam Buckle Strap	842XX6CB	842XX6CB

Seat Covers

- Custom-fit
- Tough Cordura fabric

Window Grills

Black painted wire mesh construction



Description	Part#
Side Sliding Door	876DXSG
Rear Doors (set of 2)	876DXRG


Strip Lighting

- High intensity 2' LED light
- Mounts to side of ceiling ribs to maintain headroom'
- Light is not compatible with ceiling liners
- · Wired with OEM (door) switch
- 2 recommended for 118" and 136" WB vans
- 3 recommended for 159 and 159 EXT WB vans

Description Part# Single 2' LED light

452XXLD2

Motion Sensor Lighting



- Motion sensor activated
- · Recommended for install with Duratherm ceilings
- 2 recommended for 118" and 136" WB vans
- 3 recommended for 159 and 159 EXT WB vans

Our 6 Step Process

Start with Interior Finishing	01	Add Safety and S
Add time-saving Interior Accessories	04	Select your Roof Equip


Part#

876DXSC

Description

Seat Covers (set of 2)







Description	Part#
1 LED light	454XXLK1
2 LED light	454XXLK2
3 LED light	454XXLK3
Bracket and hardware	454XXBH*

* Required for vans without ceiling



Straight Partitions

Contoured Partitions

Partitions Without Door


Pass Through

- Galvanized steel
- 5" setback for seatback travel
- Drivers side and passenger panels only

Full Partition

- Galvanized steel
- 5" setback for seatback travel
- Includes a Mesh upper for visibility into rear
- Includes center panel

0



Contoured Composite Partitions

- Designed for maximum impact resistance
- Thermally stable in any weather condition
- Perfect fit regulates heating and cooling in the cab
- Keeps dust and smells in the rear from getting into the cab



Available with or without center panel.	Pass through partition
---	------------------------

Description	Part#
Pass Through Partition	276DXPTP
Full Partition	276DXSP

Partitions With Door

Swing Door Partition

- Galvanized steel
- Hinged door with latch
- 5" setback for seatback travel
- · Mesh upper for visibility into rear
- Versatile & economical

Sliding Door Partition

- Lightweight & durable aluminum
- Lockable sliding door
- · Polycarbonate Window for visibility into rear
- Rattle free design



Swing Door Partition

Sliding Door Partition

Full partition

Description	Part#
Swing Door Partition	276DXHDP
Sliding Door Partition	176DXSDP

Description
Solid Composite
Composite With Window

Contoured Aluminum Partition

- Lightweight & durable aluminum
- 10' clear at floor in a 136" WB.
- Available with or without polycarbonate window.



Contoured Solid Partition

Description Contoured Solid Composite Contoured Composite With Window

advantage





Solid Composite

Composite with Window

Part#
276DXPTP
176DXP-CW



Contoured Partition - Window

Part#	
176DXCP	
176DXWP	

Increase your productivity with our Trade-Specific Packages

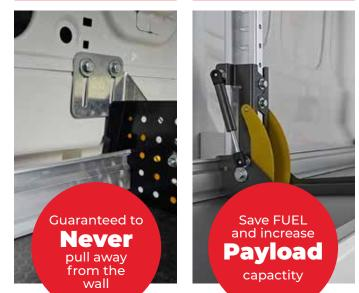


What's our Shelving Advantage?

Durable

Secure





Here's what our customers say about their upfitted vans

"My technicians are able to keep the vans organized, which increases our overall efficiency."



Mike S. HVAC Service Company.

Our 6 Step Process

Start with
Interior Finishing01Add
Safety and SecurityAdd time-saving
Interior Accessories04Select your
Roof Equipment



Lightweight

Quiet



"You really helped us get the maximum benefit out of our vehicles."



Michael R. Fire Protection Company.



Shelving Packages

Base Package - 136" WB

Driver's side includes:

• (1) 62"H x 84"L 4-shelf shelving unit

Passenger's side includes:

• (1) 62"H x 48"L 4-shelf shelving unit



Partitions And Flooring Are Not Included In Shelving Packages

Description	Part#
Base Package, 136" WB	276D3BP

General Service Package - 136" WB

Driver's side includes:

- (1) 62"H x 84"L 4-shelf shelving unit
- (10) adjustable 3" rattle-free dividers
- (2) 18.5"W x 10.5"H 2-drawer cabinets
- (1) fixed hook

Passenger's side includes:

- (1) 62"H x 48"L 4-shelf shelving unit
- (4) 14"D x 12"W plastic bins

Driver's side includes:

• (1) fixed hook

• (1) 62"H x 96"L 4-shelf shelving unit • (10) adjustable 3" rattle-free dividers

• (2) 18.5"W x 10.5"H 2-drawer cabinets

Passenger's side includes:

• (1) swivel hook

Description General Service Pa

Base Package - 159" WB

Driver's side includes:

• (1) 62"H x 96"L 4-shelf shelving unit

Passenger's side includes:

• (1) 62"H x 60"L 4-shelf shelving unit



Partitions And Flooring Are Not Included In Shelving Packages

• (1) 62"H x 60"L 4-shelf shelving unit • (4) 14"D x 12"W plastic bins • (1) swivel hook

Also Available for 118" WB General Service Package Part# 276D2GSP

Description General Service Pa

Also Available for 118" WB Base Package Part# 276D2BP

Description	Part#
Base Package, 159" WB	276D5BP





Partitions And Flooring Are Not Included In Shelving Packages

ackage, 136" WB 276D3GSP		Part#
	ackage, 136" WB	276D3GSP



Partitions And Flooring Are Not Included In Shelving Packages

	Part#
ackage, 159" WB	276D5GSP

Shelving Packages

HVAC Package – 136" WB

Driver's side includes:

- (1) 62"H x 84"L 4-shelf shelving unit
- (7) 14"D x 12"W plastic bins
- (2) 18.5"W x 10.5"H 2-drawer cabinets
- (1) large gas bottle holder
- (1) fixed hook

Passenger's side includes:

- (1) 62"H x 48"L 4-shelf shelving unit
- (10) adjustable 3" rattle-free dividers
- (1) 43" H by 13.5" W 3-tier refrigerant rack for bottles
- (1) swivel hook



Partitions And Flooring Are Not Included In Shelving Packages

Description	Part#
HVAC Package, 136" WB	276D3HP

HVAC Package – 159" WB

Driver's side includes:

- (1) 62"H x 96"L 4-shelf shelving unit
- (7) 14"D x 12"W plastic bins
- (2) 18.5"W x 10.5"H 2-drawer cabinets
- (1) large gas bottle holder
- (1) fixed hook

Passenger's side includes:

- (1) 62"H x 60"L 4-shelf shelving unit
- (10) adjustable 3" rattle-free dividers

Also Available for 118" WB

- (1) 43"H x 10.5"W 4-tier refrigerant rack for bottles
- (1) 11"H x 60"L locking cabinet
- (1) swivel hook



Partitions And Flooring Are Not Included In Shelving Packages

Part# Description HVAC Package, 159" WB 276D5HP

Electrical Package - 136" WB

Driver's side includes:

- (1) 62"H x 84"L 4-shelf shelving unit
- (7) 14"D x 12"W plastic bins
- (1) 11"H x 48"L locking cabinet
- (1) 11"H x 36"L locking cabinet
- (1) 18.5"W x 10.5"H 2-drawer cabinet
- (1) 18.5"W x 10.5"H 3-drawer cabinet
- (1) wire reel holder
- (1) fixed hook

Passenger's side includes:

- (1) 62"H x 48"L 4-shelf shelving unit
- (10) adjustable 3" rattle-free dividers
- (1) swivel hook

Description Electrical Package,

Electrical Package - 159" WB

Driver's side includes:

- (1) 62"H x 96"L 4-shelf shelving unit
- (7) 14"D x 12"W plastic bins
- (1) 11"H x 48"L locking cabinet
- (1) 18.5"W x 10.5"H 2-drawer cabinet
- (1) 18.5"W x 10.5"H 3-drawer cabinet
- (1) wire reel holder
- (1) fixed hook

Passenger's side includes:

- (1) 62"H x 60"L 4-shelf shelving unit
- (10) adjustable 3" rattle-free dividers
- (1) swivel hook

Also Available for 118" WB Description Electrical Package Part# 276D2EP Electrical Package,

HVAC Package Part# 276D2HP





Partitions And Flooring Are Not Included In Shelving Packages

	Part#
, 136" WB	276D3EP



Partitions And Flooring Are Not Included In Shelving Packages

	Part#
, 159" WB	276D5EP

Shelving Packages


Plumbing Package – 136" WB

Driver's side includes:

- (1) 62"H x 84"L 4-shelf shelving unit
- (10) adjustable 3" rattle-free dividers
- (1) 18.5"W x 10.5"H 2-drawer cabinet
- (1) 18.5"W x 10.5"H 3-drawer cabinet
- (1) large gas bottle holder
- (1) fixed hook

Passenger's side includes:

- (1) 62"H x 48"L 5-shelf shelving unit
- (16) 14"D x 12"W plastic bins
- (16) cross dividers for plastic bins
- (1) large gas bottle holder
- (1) swivel hook



Partitions And Flooring Are Not Included In Shelving Packages

Description	Part#
Plumbing Package, 136" WB	276D3PP


Plumbing Package - 159" WB

Driver's side includes:

- (1) 62"H x 96"L 4-shelf shelving unit
- (10) adjustable 3" rattle-free dividers
- (1) 18.5"W x 10.5"H 2-drawer cabinet
- (1) 18.5"W x 10.5"H 3-drawer cabinet
- (1) large gas bottle holder
- (1) fixed hook

Passenger's side includes:

- (1) 62"H x 60"L 5-shelf shelving unit
- (20) 14"D x 12"W plastic bins
- (20) cross dividers for plastic bins
- (1) large gas bottle holder
- (1) swivel hook



Partitions And Flooring Are Not Included In Shelving Packages

Description	Part#
Plumbing Package, 159" WB	276D5PP

Delivery Package - 118" WB/136" WB

Driver's side includes:

• (1) 63"H x 72"L 2-shelf unit with folding shelves

Passenger's side includes:

• (1) 63"H x 48"L 2-shelf unit with folding shelves

Description	Part#
Delivery Package, 118" WB and 136" WB	176D3DP

Delivery Package - 159" WB

Driver's side includes:

- (1) 63"H x 60"L 2-shelf unit with folding shelves
- (1) 63"H x 48"L 2-shelf unit with folding shelves

Passenger's side includes:

• (1) 63"H x 48"L 2-shelf unit with folding shelves

Description	Part#
Delivery Package, 159" WB	176D5DP

- Folding shelves keep aisle clear when not in use
- Gas shock holds shelf in either up or down position

 no latches or rattles
- · Capacity is 250 lbs per shelving unit
- Shelves are 20" deep

DO YOU HAVE A FLEET OF 10+ VANS?

Contact us to learn about our fleet upfit solutions









Side-Door Drawer Systems

Organized Time Saver

Access your most common items without even entering your vehicle.



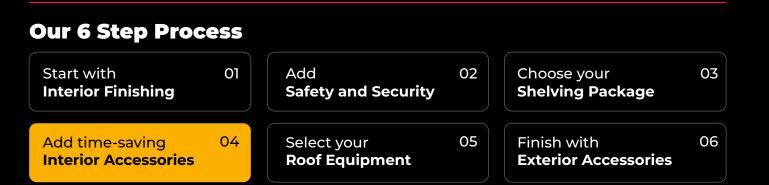






Build a drawer system that works best for you

- 01. Start with a Tool Drawer for power tools and bags
- 02. Add Parts Drawers for hand tools and components
- 03. Finish with a **Top Tray** and crates or a Worktop surface



Standard Tool Drawer

- Aluminum
- · Weight capacity: 320 lbs.
- Open interior for tool bags & cases •
- Dimensions: 14"W x 48"L x 16"

Jumbo Tool Drawer

- Aluminum

- Lockable



- 320 lb capacity
- 16"W x 48"L x 20"H





Description Jumbo Tool Drawer

Part# Description 176XXJTD

Jumbo Tool Drawer

Top Tray

- Turn your parts drawer top into additional organization
- Add 3 crates (optional)
- 12"W x 48"L x 4"H

Add a Worktop to Your Drawer System

• 18"D x 48"W hardwood butcher block top





Description	Part#
Top Tray	176XXTT
Top Tray With Crates	176XXTWC

Description Drawer System Work





- · Open interior for tool bags & cases

Parts Drawer

- Aluminum
- 150 lb capacity
- Dividers for parts and hand tools .
- Stack 1, 2 or 3 above your jumbo tool drawer
- 12"W x 48"L x 6"H
- Lockable








Description	Part#
Parts Drawer	176XXPD

Add a Raise For Long Pipe or Lumber







	Part#
ktop	176XXWT

Description	Part#
Raises (set of 2)	176XX6R

Parts Keepers

Maximize your Productivity!

Bring all of your small parts in one trip







Incorporate time saving **Parts Keepers into your** upfit:

1) Add single Parts Keeper units onto your shelves

2) Mount a Parts Keeper cabinet at your side door for easy access



Parts Keeper Parts **Organizer Carry Case**

- Includes 8-4"x4"(62-U6205) and 2-4"x8" (62-U6210) bins.
- 16.5"W × 13"W × 4"D





Description Part# Parts Keeper Carry Case 176XXPCC

• 14"D x 18"W x 24"H

4 Pc. Parts Keeper Cabinet

Description Single Parts Keeper

8 Pc. Parts Keeper Cabinet

- 14"D x 18"W x 43"H
 - Available in Steel and Aluminum



Part#

176XX4PC

Description

4 Pc. Parts Keeper





Description 8 Pc. Parts Keeper St 8 Pc. Parts Keeper A



Single Parts Keeper Unit

 Includes one case 3 mounting styles:

- inset into shelf,

- under shelf,

or stacked

• 14"D x 18"W x 5"H



Saving just 5 minutes per day will gain you 21 hours per year!





Part#
176XXPC

8 pc. Parts Keeper with two shelves

- 14"d x 19"w x 62"h
- · Available in Steel and Aluminum



	Part#
steel	176XX8PC
luminum	176XX8PC-A

Description	Part#
8 Pc. Parts Keeper Steel	176XX8PC
8 Pc. Parts Keeper Aluminum	176XX8PC-A

Drawer Cabinets

Shelving Accessories

2-Drawer & 3-Drawer Cabinets:

- Latching drawers with ball bearing slides
- Includes key lock for security
- Cabinets can be individually mounted to shelves or stacked on floor
- 12.5"D x 18.5"W x 10.5"H


9-Drawer Cabinet:

- Rattle-free plastic drawers with dividers
- · Includes built-in drawer catch

• 12.5"D x 17"W x 12"H

The drawers are super smooth and I couldn't be happier with them. High quality item. Leslie N.

Approve




2-Drawer Cabinet

3-Drawer Cabinet

9-Drawer Cabinet







Description	Part#	Description	Part#
2-Drawer Cabinet	876XX2DC	3-Drawer Cabinet	876XX3DC

Description	Part#
9-Drawer Cabinet	876XX9DC




Description	Part#
36" Locking Door	876XX36LD
42" Locking Door	876XX42LD
48" Locking Door	876XX48LD
60" Locking Door	876XX60LD

Part#
876XX12D
876XX14D
876XX12HD
876XX14HD

Ladder Hook

Swivel Hook

- Use two to hang ladder from shelving
- Clips to shelving lip





Description	Part#	Description
Ladder Hook	876XXLH	Swivel Hook



Dividers (pack of 5) **Bins**







Description	Part#
12"D Plastic Bin	876XX12B
14"D Plastic Bin	876XX14B
Cross Dividers (set of 2)	876XXBD

Fixed Hook

Part#	Description	Part#
864XXSW	Fixed Hook	864XXFH

23

Cab Accessories

Bottle Holders

Cab Organizer Box



Part# Description Cab Organizer Box with Raise 876DXCB

First-Aid Kit



Part# Description First-Aid Kit With Holder 864XXFA

Hard Hat Holder



Part#

876XXHH

Description Hard Hat Holder

3-Slot Paper Holder



Description	Part#
Steel 3-Slot Paper Holder	876XX3PH

Triangle Kit



Description Part# Triangle Kit 876XXTK

Grab Handle

- High grip surface
- Increase safety and efficiency



Description Grab Handle

Part# 854DXGH



Small **Bottle Holder** • For MC tanks



Description Small Bottle Holder

Refrigerant Rack Three Level

• For 30lb and 50lb refrigerant tanks



Four Level • For 30lb refrigerant tanks





Description Part# Refrigerant Rack 3 Tier 876XX3BH





Large **Bottle Holder**

• For B tanks and nitrogen tanks







Part# 864XXSBH

Refrigerant Rack Five Level

Description

Large Bottle Holder



• For 30lb and 50lb refrigerant tanks

Part#

864XXLBH



	Part#
ier	876XX4BH

Side Dropdown Ladder Rack

Rear Dropdown Ladder Rack

Max Rack



Single Side Drop Down



optional cross bar end stops available

for a single sided

Double Side Drop Down




- All aluminum construction
- · Removable rotation bar included
- Single side rack holds 1 extension ladder
- Double side rack holds 2 extension ladders
- Maximum extension ladder 32 feet · Add optional third crossbar
- to hold stepladders, fits 8-10 foot stepladders only

Ergo Rack




Access Stow

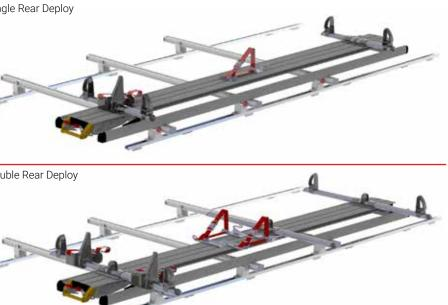




- Rust-free aluminum and stainless construction
- Fast, easy operation
- Ergonomic and safe . rear deployment
- Works for extension ladders up to 32' or step ladders up to 10'



Description	Single Access Stow	Double Access Stow
118" WB Low Roof	376D2SS	376D2DS
136"WB Low Roof	376D3SS	376D3DS
136"WB High Roof	376D4SS	376D4DS
159"WB High Roof	376D5SS	376D5DS
159"WB Ext High Roof	376D6SS	376D6DS



Our 6 Step Process

Start with Interior Finishing	01	Add Safety and
Add time-saving Interior Accessories	04	Select you Roof Equi

- Aluminum and steel construction
- · Removable rotation bar included • Single side rack holds
- 1 extension ladder
- Double side rack holds 2 extension ladders
- Maximum extension ladder size is 36 foot
- Add optional third crossbar to hold stepladders, fits 6-10' foot stepladders only



Single-Side Drop Down

Description Part# Single-Side Drop Down 374DXSR



Double-Side Drop Down

Description	Part#
Double-Side Drop Down	374DXDR
Ergo Rack Third Crossbar	374XXSCB





Roof Decks & Cargo Racks

Ladder Rack Accessories

Roof Decks

- Heavy duty anodized aluminum construction
- Aerodynamically designed
- Includes rear roller
- · Optional ratchet tie downs to secure any type of load





Model	Part#
118" WB Low Roof	376D3RD
136" WB High Roof	376D3RD
159" WB High Roof	376D5RD
159" WB Ext High Roof	376D6RD
Set of Two Rachet Tie Downs	376XXRTD

Cargo Racks

- Rust-free aluminum construction
- Includes ladder stops & straps
- Optional rear roller to aid in loading and protect brake lights



Access Ladders



Bolt-on

- Heavy duty extruded aluminum
- Contoured to fit ProMaster
- White bolt-on ladder recommended for cargo racks
- Anodized clamp-on ladder recommended for roof decks •

Conduit Carrier

- 5" square rigid one piece design
- · White powder-coated aluminum with black end caps
- Inside length of 10' 8"
- Lockable .
- Add to any ladder rack



Description Conduit Carrier



*optional rear roller bar







Clamp-on

Model	Bolt-on Part#	Clamp-on Part#
Low Roof	795DXALW	774DXALL
High Roof	795DXALW	774DXALH

Ratchet Tie-Downs

- Recommended two per side
- Safely secure any type of load





Mo	del	Part#
Set	of 2 for Roof Decks	376XXRTD
Set	of 2 for Cargo Racks	795XXRTH1S

Running Boards / Rear Steps

Hitches / Windows / Locks

Grip Step Running Boards

- 7" wide stepping surface
- Black powder coat aluminum
- Open tread design for maximum grip
- 98" passenger's board and 36" drivers board





Part# Description Running Boards 760DXSDX (Driver's side and passenger's side set)

Grip Step Rear Step

- Black powder-coated aluminum
- 7" wide stepping surface
- High traction open tread design





	Description	Part#	
Grip Step Rear Step 760DXBAS	Grip Step Rear Step	760DXBAS	

* Rear steps not compatible with a hitch

Max Step Rear Step





Description	Part#
Max Rear Step	776DXBAS

* Rear steps not compatible with a hitch

Tow Hitches

- · Class III (600 lb tongue weight, 6000 lb trailer weight)
- 4-way flat & 7-way wiring systems

* WARNING: Requires a Digital Brake Controller to enable trailer brakes.

Description	Part#
Hitch – Class III Hitch for All Models	706DXTH
4-Way Flat Wiring Kit	506DX4TC
Duplex 7-way/4-way Wiring Kit*	506DX7TC
Digital Brake Controller	506XXTBC
	Hitch – Class III Hitch for All Models 4-Way Flat Wiring Kit Duplex 7-way/4-way Wiring Kit*

Windows

- OEM fit
- Light smoke tint



Description	Part#
Rear LH & RH	743DXRW
Driver's Side Forward	743D3DSFW
Sliding Door	743D3SDW
Porthole	732XXPW

Hasp Locks

- High security shielded hasps
- Solid steel "puck" style locks included

Slick Locks

- High security hasps use factory mounting points
- Solid steel "puck" style locks included
- Custom fit for drill-free installation

Description	Hasp Lock Part#
Hasp locks (set of 2)	758XXHL
Slick locks (set of 2)	788DXSL



Hasp Lock











Digital Brake Controller







Slick Lock

Climate Control

HVAC Tie-In System

- Engine-driven system designed for generally moderate climates
- Achieve an indoor temperature approximate 12-15 degrees below the maximum outside temperature
- Adds a high-capacity evaporator in the cargo area
- Ties in to vehicle's existing OEM compressor and condenser
- Connects into vehicle's existing coolant lines for heat function

Application Example:

- Art Transport
- Mobile Showrooms

Description	Part#
Tie-In HVAC System	997XXTI

HVAC Extreme Climate System

- Engine-driven system designed for the most demanding HVAC requirements
- Achieve an indoor temperature of up to 30 degrees below the maximum outdoor temperature
- Adds a high-capacity
 evaporator in the cargo area
- Adds a powerful auxiliary compressor in the engine compartment
- Adds an additional condenser (either rooftop mount or underbody options)
- Connects into vehicle's existing coolant lines for heat function

Part#

Call for details

Application Example:

- Animal Transport
- Mobile Labs



Description HVAC Extreme Climate System

Fuel-fired Heaters

- High-performance combustion heater for safe, reliable heat
- Powered through the vehicles existing fuel tank
- Gas and diesel options
- Pair with our auxiliary battery/ charging system for vehicle-off operation
- Compact design mounts almost anywhere on the floor
 - Uses as little as 1 gallon of fuel per 22 hour period
 - Up to 7,000 BTU/h heat output
 - **Application Example:**
 - Carpet Cleaners
 - Mobile Pressure-Washers

DescriptionPart#Fuel-Fired Heater, gas engines, with Standard Controller997XXGSCFuel-Fired Heater, gas engines, with Programmable Controller997XXPSCFuel-Fired Heater, diesel engines, with Standard Controller997XXDSCFuel-Fired Heater, diesel engines, with Programmable Controller997XXDSCFuel-Fired Heater, diesel engines, with Programmable Controller997XXDSC



Inverters

NOTE. Products shown on this page are not available for onsite install

Compact Power Inverters

- Pure Sine Wave safe for electronics and lithium-ion chargers
- 1,200W 2,000W options
- Perfect for occasional and light/medium loads
- Runs most basic hand tools, chargers, and small appliances
- Single GFCI outlet built
 into unit

Description

1,200W Pure Sine Wave Inverter with cabling & fuseBluetooth Adaptor for 1,200W InverterRemote Switch for 1,200W Inverter2,000W Pure Sine Wave Inverter with cabling & fuseRemote Switch for 2,000W Inverter

Heavy Duty Power Inverter/ Charger Systems

- Designed for daily use in industrial applications
- 3,000W 10,000W options
- Perfect for utilities, mobile workstations, and highsurge loads
- Hardwire only configure with multiple outlets and shore power charging
- nobile Bluetooth-enabled plus gh- remote monitoring options

*110V outlets and shore power inlet not included – call to configure

Description

3000W Pure Sine Wave Inverter/Charger* with cabling & fuse 5000W Pure Sine Wave Inverter/Charger* with cabling & fuse Digital Remote Control Panel

Auxiliary Batteries

- Enables inverter operation with vehicle off
- Provides reserve power for high-surge loads
- 100AH-460AH battery bank options
- Isolated from OEM battery for reliable starts
- Automatically charged via vehicle alternator or optional shore power



Description

100AH AGM Deep-Cycle Battery with Isolator and Battery Box 200AH AGM Deep-Cycle Battery with Isolator and Battery Box Battery Monitor – Bluetooth enabled



2,000W

1,200W

Part#
596XX1.2PI
596XXBD
596XXRS
503XX2PI-HF
503XXRS



Part#
596XX3PI
596XX5PI
596XXRC

Liftgates

ProMaster Vehicle Layouts

Cantilever Series



- Most popular model
- 1300lb capacity
- 53"W x 60"L Load Area Built in cart stops
- Folds to allow rear door access while stowed

Description	Part#
All ProMasters (except 3500 Extended vans)	921DXCS
3500 Extended ProMaster	921D6CS

Description	Part#
All ProMasters (except 3500 Extended vans) *	989DXV2
3500 Extended ProMaster *	989D6V2
* Available on special order only	

V2 Series

• 1100lb capacity

Stores inside vehicle • 47"W x 49"L Load Area Built in cart stops

.

Don't see what you're looking for?

Contact us to design a custom build, we love a challenge!



Mobile Laboratory

Challenge: A manufacturer was looking to perform climate controlled hydraulic tool calibration onsite for their customers.



Incident Command

Challenge: A regional OEM was looking to manage agency communications and radio distribution at major emergency scenes.

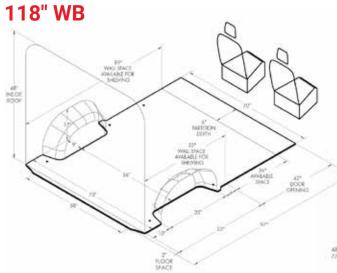


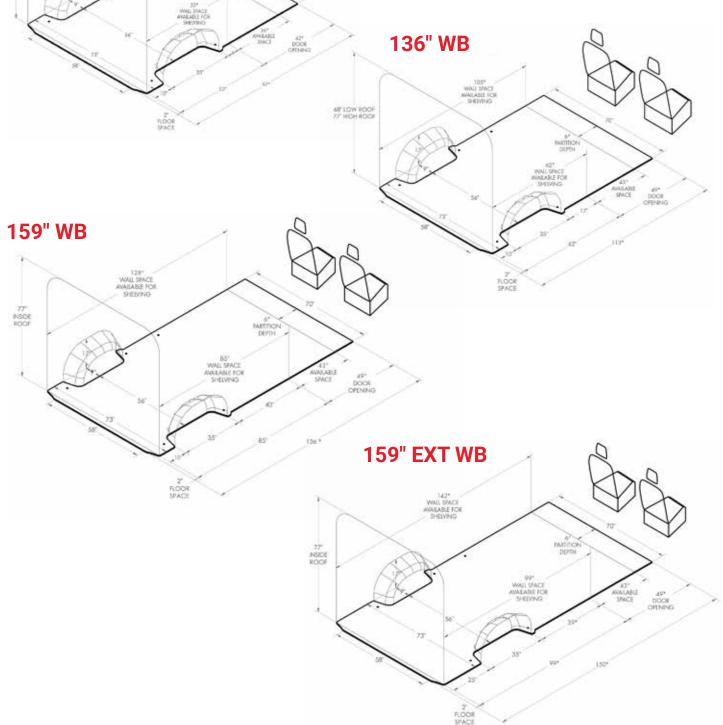
NOTE. Products shown on this page are not available for

onsite install

Mobile Showroom

Challenge: A luxury stone & tile distributor was looking to grow their business by bringing their showroom to their clients.







1/5 **Vans Upfitted Per Year**

Your ProMaster **Customizing Starts Here.**

Let Advantage Outfitters make your van work ready!



Stock Orders Completed in 48 Hours or Less









Serving the tri-state region New York · New Jersey · Connecticut · Pennsylvania

Contact Your RAM Dealer



WEST 255 West Street South Hackensack, NJ 07606

EAST 107 E. Hawthorne Ave. Valley Stream, NY 11580

sales@advantageoutfitters.com

866.925.4844 advantageoutfitters.com